# Two-Higgs-Doublet Model Phenomenology after LHC Run 1

Jack Gunion U.C. Davis

SUSY 2014, June 22, 2014

• We have now observed a very SM-like Higgs state near 125.5 GeV.

The observed mass is very exciting, both experimentally and theoretically, given the large number of production/decay modes in which a signal can be seen and given the fact that 125.5 GeV is close to being too large for SUSY to "naturally" predict and too small for the SM to be valid all the way to the Planck scale.

The ongoing order of business is to quantify the observed signal. The observables are various rates that are usually defined relative to the SM:

$$\mu_X^H(Y) = \frac{\sigma^H(X) \mathrm{BR}(H \to Y)}{\sigma^{h_{SM}}(X) \mathrm{BR}(h_{SM} \to Y)}$$
(1)

If we compute  $C_g$  and  $C_\gamma$  (relative to the SM values) using only SM loops and take  $C_D = C_L$ , and  $C_W = C_Z \equiv C_V$  as is the case for many models, fitting the [ggF + ttH, VBF + VH] ellipses in various final states  $Y \Rightarrow$ :

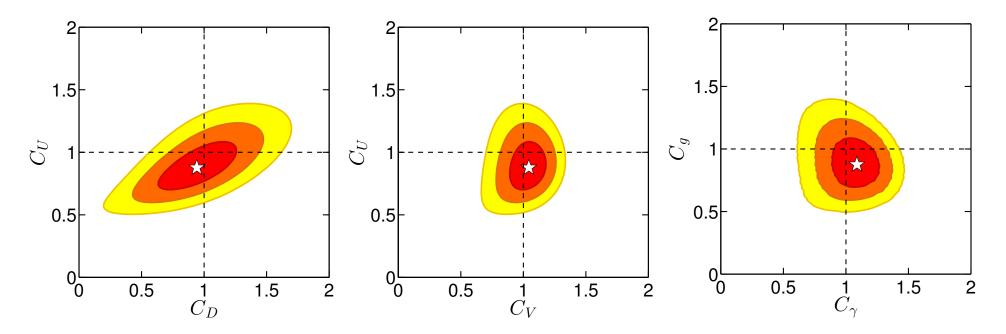


Figure 1: Coupling constant ellipses. The filled red, orange and yellow ellipses show the 68%, 95% and 99.7% CL regions, respectively,. The white stars mark the best-fit points. From arXiv:1306.2941, Belanger, Dumont, Ellwanger, Gunion, Kraml.

Certainly, the SM is doing quite well. Fitting to relative coupling constants for the SM-like Lagrangian, one finds that  $C_U, C_D, C_V$  are fully consistent with SM-like values of unity, while extra contributions to the  $\gamma\gamma$  and ggloop diagrams are consistent with being absent.

However, this result does not imply that there are no other Higgs bosons.

Other Higgs bosons can be present without disturbing significantly the

quality of the fit to the 125.5 GeV data.

- Given the current data set, heavier or lighter Higgs bosons can have escaped detection due to inadequate cross section.
- Lighter Higgs bosons could even be present in the decays of the  $125.5 \ {\rm GeV}$  state.
- With regard to the latter, there is the generic possibility of invisible (inv) and/or unseen (U), but not truly invisible, Higgs decays.

Invisible decays are now somewhat constrained by searches for ZH production with Z detection in some channel or other and requiring that no tracks etc. are present that could come from the H.

When  $C_U, C_D$  are free,  $C_V \leq 1$  and  $\Delta C_{\gamma} = \Delta C_g = 0$ ,  $H \rightarrow$  invisible is much more constrained by the global fits to the H properties than by the direct searches for invisible decays: in particular, we (arXiv:1306.2941, Belanger *et al.*) find

- For truly invisible  $BR_{inv} < 0.09$  (0.24) at 68% (95%) CL.
- For merely unseen, we have  $BR_U < 0.14$  (0.31) at 68% (95%) CL.

## **2HDM Models**

(Dumont, Gunion, Jiang, Kraml, arXiv:1405.3584.)

• The most general 2HDM Higgs potential is given by

$$V = m_1^2 |H_1|^2 + m_2^2 |H_2|^2 + \frac{\lambda_1}{2} |H_1|^2 + \frac{\lambda_2}{2} |H_2|^2 + \lambda_3 |H_1|^2 |H_2|^2 \qquad (2)$$
  
+  $\lambda_4 |H_1^{\dagger} H_2|^2 + \frac{\lambda_5}{2} \left( (H_1 H_2)^2 + \text{c.c.} \right) + m_{12}^2 (H_1 H_2 + \text{c.c.})$   
+  $\left( \lambda_6 |H_1|^2 (H_1 H_2) + \text{c.c.} \right) + \left( \lambda_7 |H_2|^2 (H_1 H_2) + \text{c.c.} \right) .$ 

The terms involving  $\lambda_6$  and  $\lambda_7$  represent a hard breaking of the  $Z_2$  symmetry that is used to avoid excessive FCNC, so we set them to 0. We also assume no CP violation, *i.e.* all parameters are taken to be real.

Various different ways of specifying the parameters are possible. The most direct way is to specify the  $\lambda_i$ . But, for our purposes, it is best to determine

the  $\lambda_i$  in terms of the parameter set

 $m_h, m_H, m_{H^{\pm}}, m_A, \tan\beta, m_{12}^2, \alpha,$  (3)

with  $\beta \in [0, \pi/2]$ ,  $\alpha \in [-\pi/2, +\pi/2]$ ;  $m_{12}^2$  (the parameter that softly breaks the  $Z_2$  symmetry) can have either sign.

The two simplest models are called Type-I and Type-II with fermion couplings as given in the table.

	Type I and II	Туре І		Type II		
Higgs	$C_V$	$C_U$	$C_D$	$C_U$	$C_D$	
h	$\sin(\beta - \alpha)$	$\cos lpha / \sin eta$	$\cos lpha / \sin eta$	$\cos lpha / \sin eta$	$-\sin lpha / \cos eta$	
H	$\cos(eta-lpha)$	$\sin lpha / \sin eta$	$\sin lpha / \sin eta$	$\sin lpha / \sin eta$	$\cos lpha / \cos eta$	
A	0	$\coteta$	$-\coteta$	$\coteta$	aneta	

Table 1: Tree-level vector boson couplings  $C_V$  (V = W, Z) and fermionic couplings  $C_F$  (F = U, D) normalized to their SM values for the Type I and Type II Two-Higgs-Doublet models.

• Either the h or the H can be SM-like with mass  $\sim 125.5$  GeV, labelled h125 and H125, respectively.

#### • Proceed in steps:

- **1.** Choose h125 or H125.
- 2. Scan:

$$\alpha \in [-\pi/2, +\pi/2], \quad \tan \beta \in [0.5, 60], \quad m_{12}^2 \in [-(2 \text{ TeV})^2, (2 \text{ TeV})^2], \\ m_A \in [5 \text{ GeV}, 2 \text{ TeV}], \quad m_{H^{\pm}} \in [m^*, 2 \text{ TeV}], \quad (4)$$

where  $m^*$  is the lowest value of  $m_{H^{\pm}}$  allowed by LEP direct production limits and B physics constraints.

- 3. Apply all constraints from preLHC (*B*-physics, LEP limits, ....)
- 4. Impose LHC limits on Higgs bosons heavier than 125.5 GeV (*H* and *A* in the h125 case, or just *A* in the H125 case).
- 5. Impose Higgs fitting for all channels as per arXiv:1306.2941 (Belanger, et.al.) at the 95% CL.
- 6. New: Require that feed down (FD) from heavier Higgs bosons not disturb the 125 GeV fits. e.g. for the h125 case the most important channels are: gg → H → hh and gg → Z → Zh. (See also, arXiv:1311.1520, Arhrib, Ferreira and Santos.)
- 7. Look at consequences.

### The h125 case

• Note:  $|\alpha| \le \pi/2$  implies that  $C_U^h = C_D^h > 0$  for Type I, whereas for Type II  $C_D^h < 0$  is possible when  $\sin \alpha > 0$ .

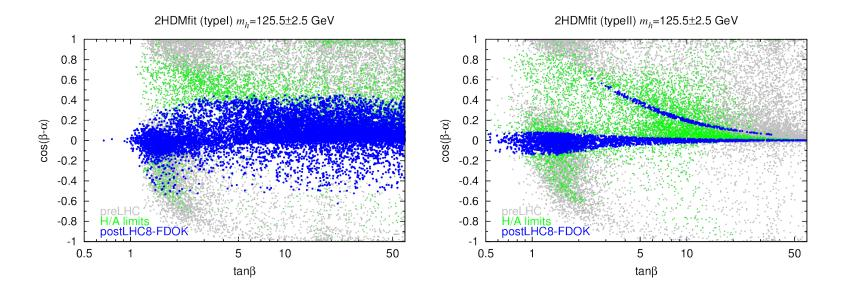
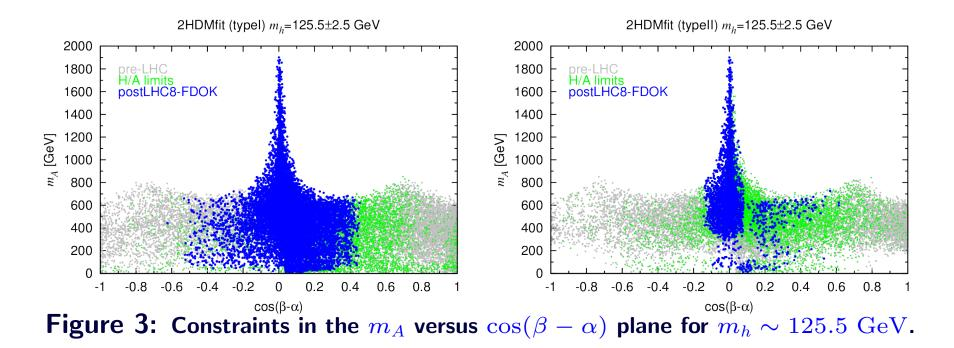


Figure 2: Constraints in the  $\cos(\beta - \alpha)$  versus  $\tan \beta$  plane for  $m_h \sim 125.5$  GeV. Grey points satisfy preLHC constraints, while green points satisfy in addition the LHC limits on H and A production. Blue points fall in addition within the 7+8 TeV 95% CL ellipses in the  $[\mu(\text{ggF} + \text{ttH}), \mu(\text{VBF} + \text{VH})]$  plane for each of the final states considered,  $Y = \gamma \gamma, ZZ, WW, b\bar{b}, \tau \tau$ .

The SM limit is  $\cos(\beta - \alpha) \rightarrow 0$ . For Type II there is a main branch that is very SM-like, but also an alternative branch that is quite different. This is a branch having  $C_D^h \sim -1$ . The future LHC run can eliminate or confirm this branch — more later. (arXiv:1403.4736, Ferreira, Gunion, Haber, Santos.)

#### • What masses are possible for the heavy H and the A?



The decoupling limit is clearly seen. The Type-II high  $\cos(\beta - \alpha) > 0$  points are those with  $C_D^h \sim -1$ .

• Could the *A* be hiding in current data? YES! At low  $m_A$ , very large  $gg \rightarrow A$ and bbA,  $A \rightarrow \tau \tau$  rates are possible in Type II.

Key point: CMS limits for  $m_A \leq 100 \text{ GeV}$  are a bit weak and only go down to 90 GeV, while LEP limits from  $Z^* \to hA$  are evaded because of small ZhA coupling ( $\propto \cos(\beta - \alpha)$ ) when h is SM-like.

### • Implications for the future

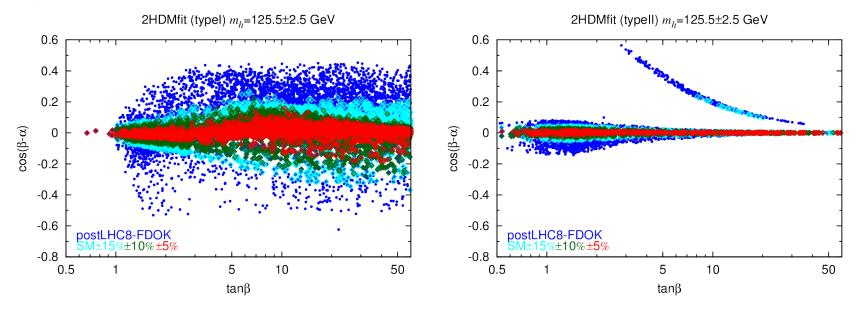
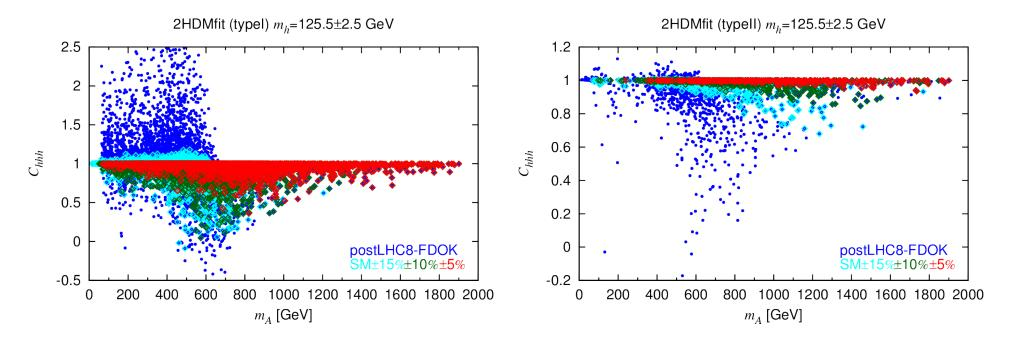


Figure 4: postLHC8-FDOK points in the  $\cos(\beta - \alpha)$  vs.  $\tan \beta$  plane for the h125 scenario comparing current h fits (blue) to the case that the rates for all the channels listed below are within  $\pm 15\%$  (cyan),  $\pm 10\%$  (green) or  $\pm 5\%$  (red) of the SM Higgs prediction.

 $(X,Y) = (gg,\gamma\gamma), \ (gg,ZZ), \ (gg,\tau\tau), \ (\text{VBF},\gamma\gamma), \ (\text{VBF},ZZ), \ (\text{VBF},\tau\tau) = (\text{VH},bb), \ (\text{ttH},bb).$ 

Note that even SM $\pm 10\%$  (~  $L = 300 \text{ fb}^{-1}$  at 14 TeV) on each of the individual  $\mu$ 's will have eliminated the "wrong-sign" down-quark Yukawa region (which corresponds to  $\sin \alpha > 0$  or  $C_D^h < 0$ ) of the Type II model.

Looking forward, LHC and ILC will measure  $C_{hhh} \equiv \lambda_{hhh} / \lambda_{hhh}^{SM}$ . We find:



**Figure 5:** postLHC8-FDOK points in the  $C_{hhh}$  vs.  $m_A$  plane for the h125 scenario comparing current h fits to the  $\pm 15\%, \pm 10\%, \pm 5\%$  possibilities; FDOK is required in all cases. Color scheme is as for Fig. 4.

– Thus,  $\mu_X(Y)$  excursions from unity at the currently allowed 95% level

- extreme,  $\Rightarrow$  observation of a large deviation from  $C_{hhh} = 1$  would be quite likely.
- For example, at the high-luminosity LHC14, with  $L = 3000 \text{ fb}^{-1}$  one can measure  $C_{hhh}$  to the 50% level, and deviations of this order, indeed up to 100% or more, are possible.
- However, if future LHC measurements approach the SM then observing a deviation from  $C_{hhh} = 1$  becomes increasingly difficult, even at the ILC.
- The predicted precision on  $\lambda_{hhh}$  for ILC1000 with  $L = 500 1000 \text{ fb}^{-1}$  is of order 21% and for ILC1000 with  $L = 1600 2500 \text{ fb}^{-1}$  is of order 13%. At CLIC3000 with  $L = 2000 \text{ fb}^{-1}$  the accuracy achievable would be about 10%.
- In Type I, SM $\pm 10\%$  still allows  $C_{hhh}$  as small as  $\sim 0$ , while SM $\pm 5\%$  allows  $C_{hhh}$  as small as 0.3, either of which will be observable for any of the listed machines and integrated L values.

In contrast, for Type II, the smallest  $C_{hhh}$  for SM $\pm 10\%$  is ~ 0.9, while for SM $\pm 5\%$  it is ~ 0.95.

The former would require CLIC3000 while the latter would be beyond the reach of any of the above  $e^+e^-$  colliders.

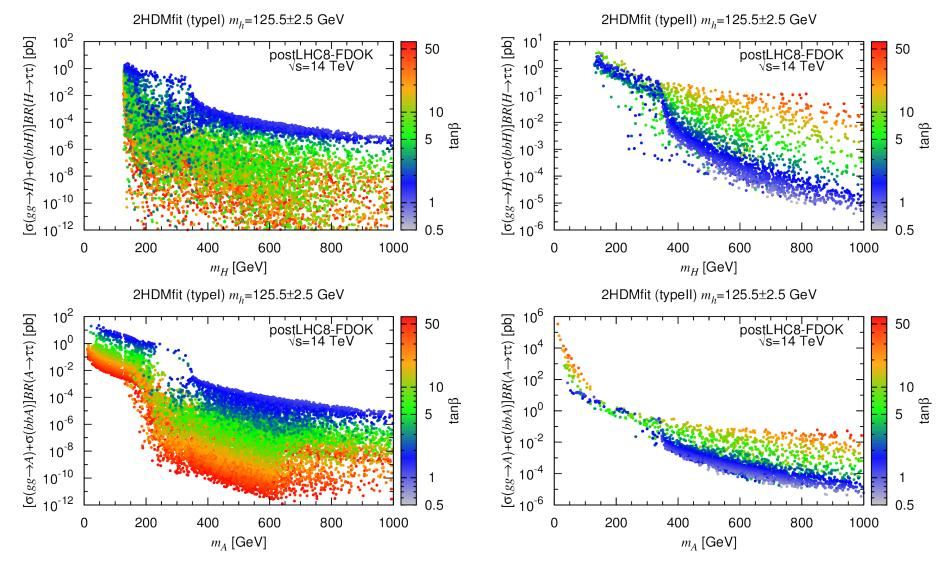


Figure 6: Prospects for H, A at  $\sqrt{s} = 14$  TeV:  $[\sigma(gg \rightarrow H) + \sigma(bbH)]BR(H \rightarrow \tau\tau)$ and  $[\sigma(gg \rightarrow A) + \sigma(bbA)]BR(A \rightarrow \tau\tau)$  in pb as functions of  $m_H$  (top row) and  $m_A$ (bottom row), for postLHC8-FDOK points with  $m_h \sim 125.5$  GeV. The values of  $\tan \beta$  are color-coded as indicated on the plots.

- Overall, the range of possible cross sections is quite large.
- For Type I, maximum values are of order 1 10 pb and minimum values below  $10^{-10}$  pb (although this range is somewhat narrowed on average as the *h* is required to be more and more SM-like).
- For Type II, minimum values are of order  $10^{-4} 10^{-5}$  pb and maximum values at low mass, esp. low  $m_A$  are very large. (Few points survive below  $m_H \sim 300$  GeV if the 125.5 GeV state rates lie within 5% of the SM Higgs predictions.)
- An alternative view is in the  $\tan \beta$  vs.  $m_A$  plane, Fig. 7. Note the high  $\sigma BR$  points in Type II at low  $m_A$  that escape all limits and fall outside the usual "wedge". Surely, LHC Run2 analyses can be designed that will eliminate this region despite the manifest experimental difficulties associated with  $\tau \tau$  masses below and near 90 GeV.

We also see that if we can probe to  $\sigma BR \gtrsim 10^{-2}$  (which we should be able to do at LHC Run2), then most of the normal Type II wedge will be eliminated (or something seen) for  $m_A \lesssim 500$  GeV.

– Don't forget the  $\mu\mu$  final state with rates obtained by multiplying by  ${\rm BR}(\mu\mu)/{\rm BR}(\tau\tau)\sim 3.5\times 10^{-3}.$ 

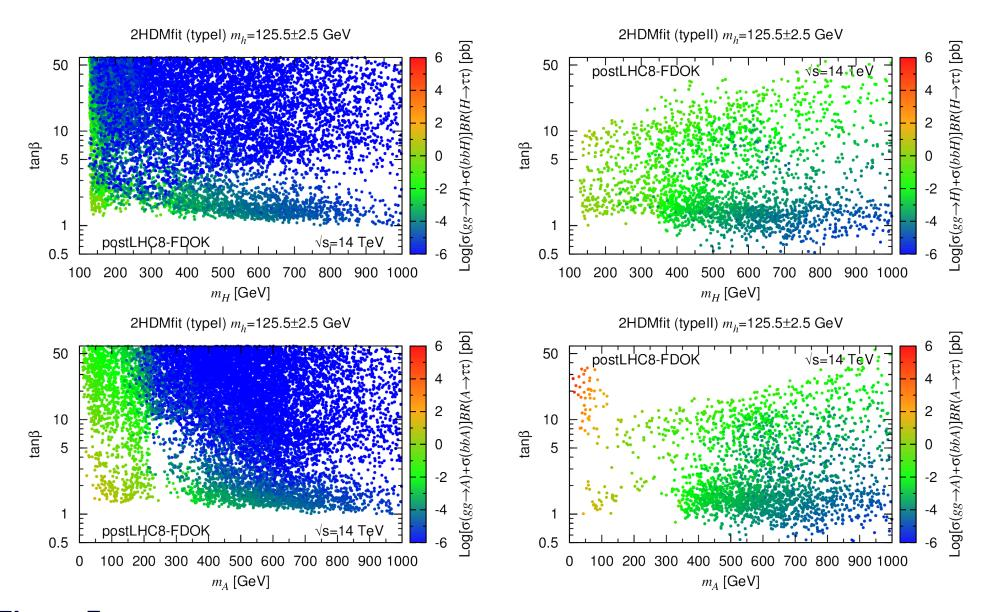


Figure 7: Same information as in Fig. 6 but in the  $\tan \beta$  vs.  $m_H$  (top row) and  $\tan \beta$  vs.  $m_A$  (bottom row) planes with the cross section color-coded as indicated by the scales on the right of the plots. Only FDOK points are shown.

#### Also, rates in the $\gamma\gamma$ final state can be at an interesting level.

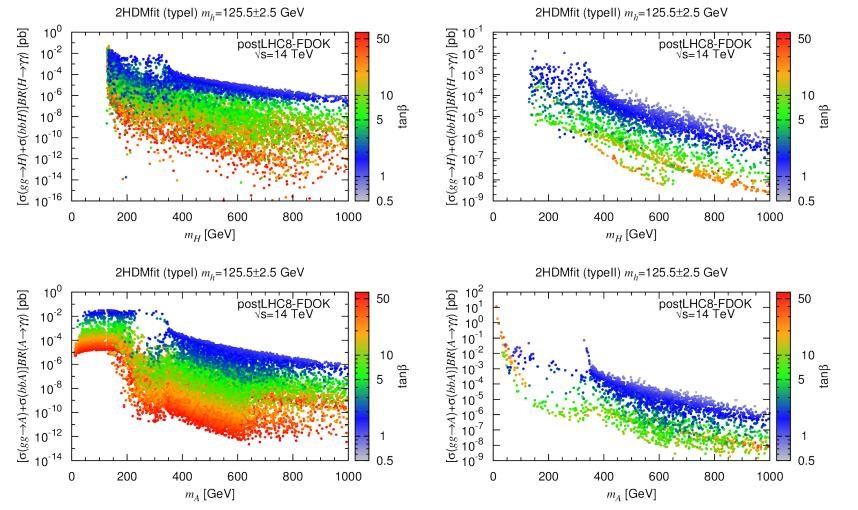
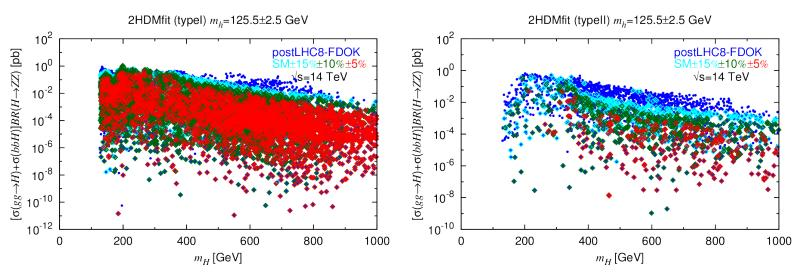


Figure 8:  $[\sigma(gg \to H) + \sigma(bbH)]BR(H \to \gamma\gamma)$  and  $[\sigma(gg \to A) + \sigma(bbA)]BR(A \to \gamma\gamma)$ in pb as functions of  $m_H$  (top row) and  $m_A$  (bottom row), for postLHC8-FDOK points with  $m_h \sim 125.5 \text{ GeV}$ . The values of  $\tan \beta$  are color-coded as indicated on the plots.

# Of course, once $m_A$ or $m_H$ is above the ZZ and $t\bar{t}$ thresholds, the rates in the ZZ and $t\bar{t}$ final states are shown in Fig. 9 (Fig 10).



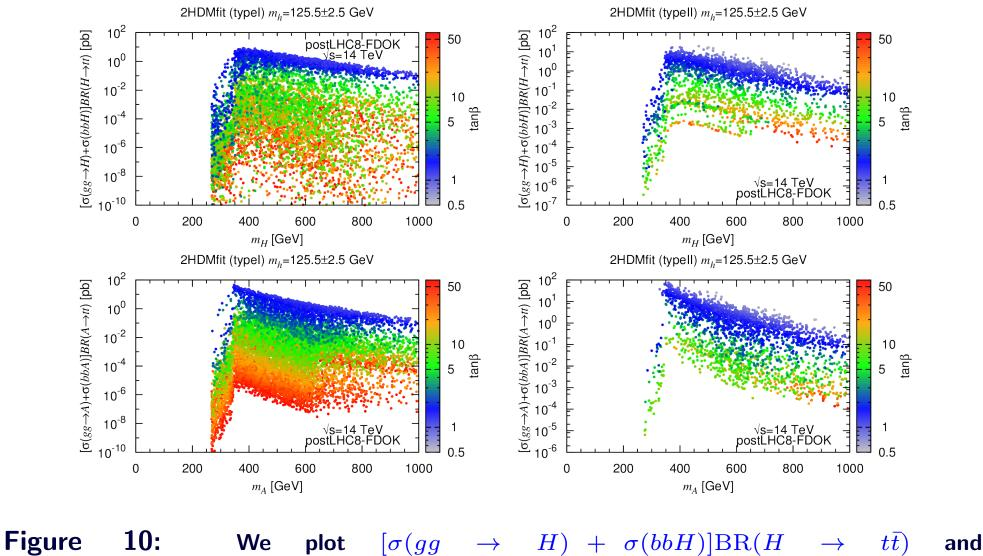
**Figure 9:** We plot  $[\sigma(gg \rightarrow H) + \sigma(bbH)]BR(H \rightarrow ZZ)$ . Implications of various levels of precision for future *h* measurements are displayed.

ZZ rates are suppressed with increasingly SM-like h125, which forces  $C_V^H$  to be smaller. This is especially noticeable for Type II.

In  $t\bar{t}$ , large  $\sigma \times BR$  values are certainly possible, but so also are very small values, although in the case of Type II the smallest values found at  $m_H$  or  $m_A$  of order 1 TeV is  $\sim 10^{-4}$  pb.

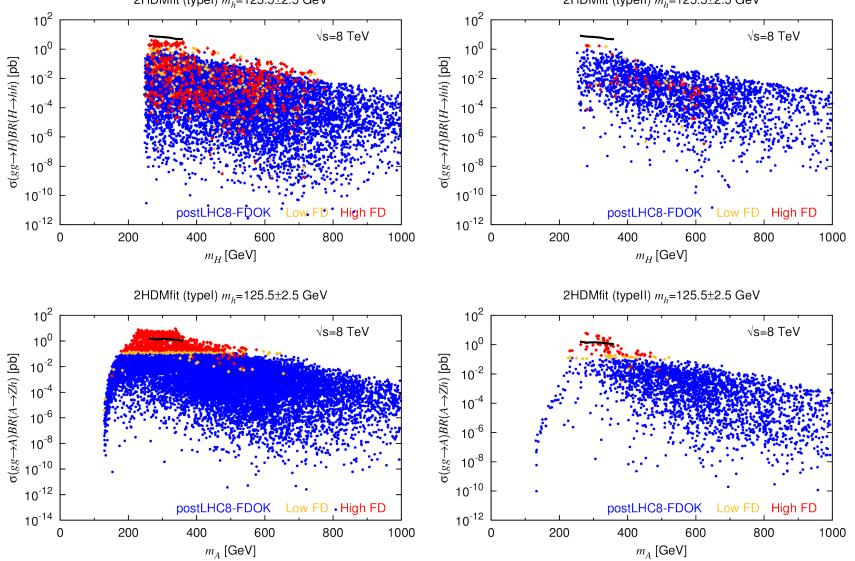
This latter might be detectable for full Run2 luminosity of  $L = 300 \text{ fb}^{-1}$ ,

# and is certainly of great interest for the high-luminosity run of the LHC which might accumulate $L = 3000 \text{ fb}^{-1}$ .

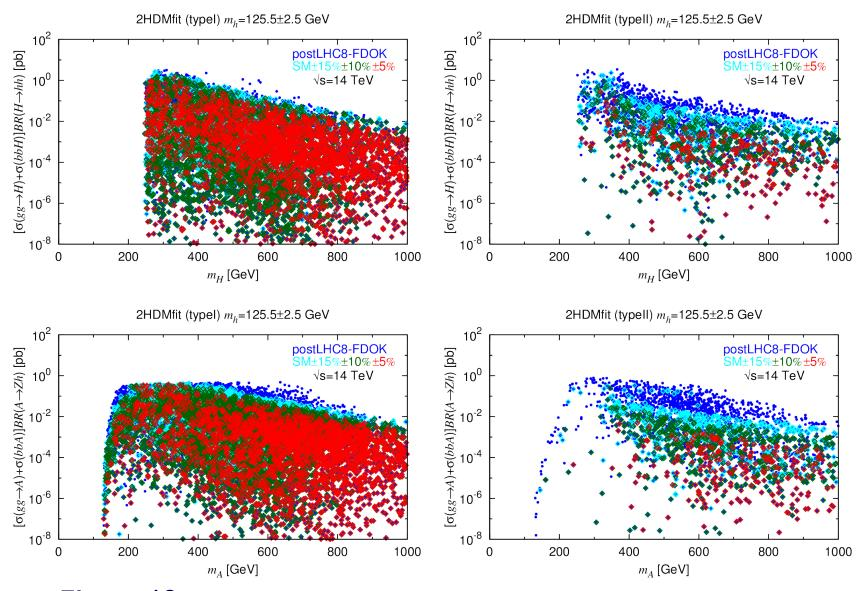


 $[\sigma(gg \to A) + \sigma(bbA)] BR(A \to t\bar{t})$ .

• The hh and  $Zh_{\text{2HDMfit (typel)} m_b=125.5\pm2.5 \text{ GeV}}$  final states from the  $H_{\text{2HDMfit (typell)} m_b=125.5\pm2.5 \text{ GeV}}$ .



**Figure 11:**  $\sqrt{s} = 8$  TeV results for *hh* and *Zh* final states. The black lines show the current limits from the CMS analysis. High feed down limits (red points being excluded) are actually stronger we believe.



**Figure 12:**  $\sqrt{s} = 14$  TeV results results for *hh* and *Zh* final states.

• Wrong-sign  $C_D^h$  and charged Higgs non-decoupling

The  $C_D^h \sim -1$  Type II wing is eliminated if the *h* is measured to be sufficiently SM-like.

It will also be eliminated or confirmed with sufficiently precise measurements at the ILC.

The crucial ingredients are deviations in  $\kappa_g^2 \equiv \Gamma(h \to gg)/\Gamma_{\rm SM}(h \to gg)$  and  $\kappa_{\gamma}^2$ .  $\kappa_{\gamma} \sim 0.95$  as a result of a non-decoupling charged Higgs boson loop contribution to  $h \to \gamma\gamma$ .  $\kappa_g \sim 1.13$  due to the change in the top-bottom loop interference. (I use Ferreira et. al notation.  $C_g^h = \kappa_g$ ,  $C_{\gamma}^h = \kappa_{\gamma}$ )

- According to the recent Snowmass studies, the LHC can measure  $\kappa_g$  to 6-8% for  $L = 300 \text{ fb}^{-1}$  and 3-5% for  $L = 3000 \text{ fb}^{-1}$ , based on fitting all the rates rather than directly observing the gg final state. At the ILC,  $e^+e^- \rightarrow Z^* \rightarrow Zh$  determines the ZZh coupling very accurately and isolation of the gg final state is easier. The error on  $\kappa_g$  estimated is 2% for a combination of  $L = 250 \text{ fb}^{-1}$  at  $\sqrt{s} = 250 \text{ GeV}$  and  $L = 500 \text{ fb}^{-1}$  at  $\sqrt{s} = 500 \text{ GeV}$ . Thus, both the LHC and ILC will be able to determine whether or not  $C_D^h$  is positive using the indirect fit and direct measurement of  $\kappa_g$ , respectively.

- The 5% suppression of  $\kappa_{\gamma}$  for  $C_D^h < 0$  should be measurable at the  $\sqrt{s} = 14$  TeV LHC run for L = 3000 fb<sup>-1</sup>. At the ILC, for a combination of L = 250 fb<sup>-1</sup> at  $\sqrt{s} = 250$  GeV and L = 500 fb<sup>-1</sup> at  $\sqrt{s} = 500$  GeV the expected error on  $\kappa_{\gamma}$  is  $\sim 8.3\%$  (including a 0.5% theory uncertainty) based on measuring  $e^+e^- \rightarrow Zh$  with  $h \rightarrow \gamma\gamma$ , implying that the sign of  $C_D^h$  cannot be directly determined at the ILC using the  $\gamma\gamma$  final state.
- The charged-Higgs non-decoupling will be explored further in the talk by Haber. (based on arXiv:1403.4736, Ferreira, Gunion, Haber, Santos)
- Low-mass Higgs bosons in the 2HDM

Let us now focus on low- $m_A < m_h/2$  points.

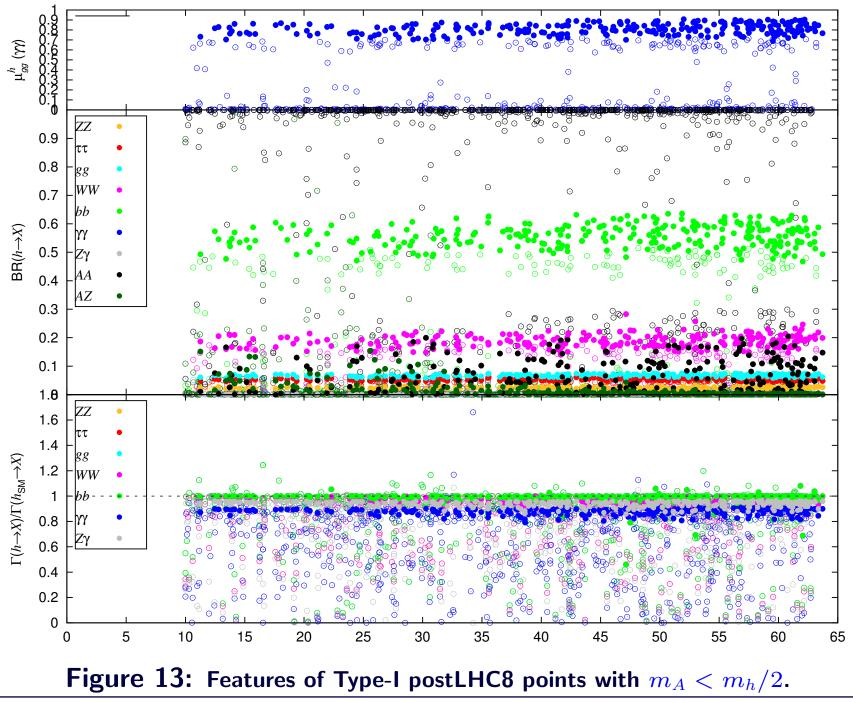
They are present for both Type I and Type II and have similar features in the two cases in many respects, except A production in Type I is much

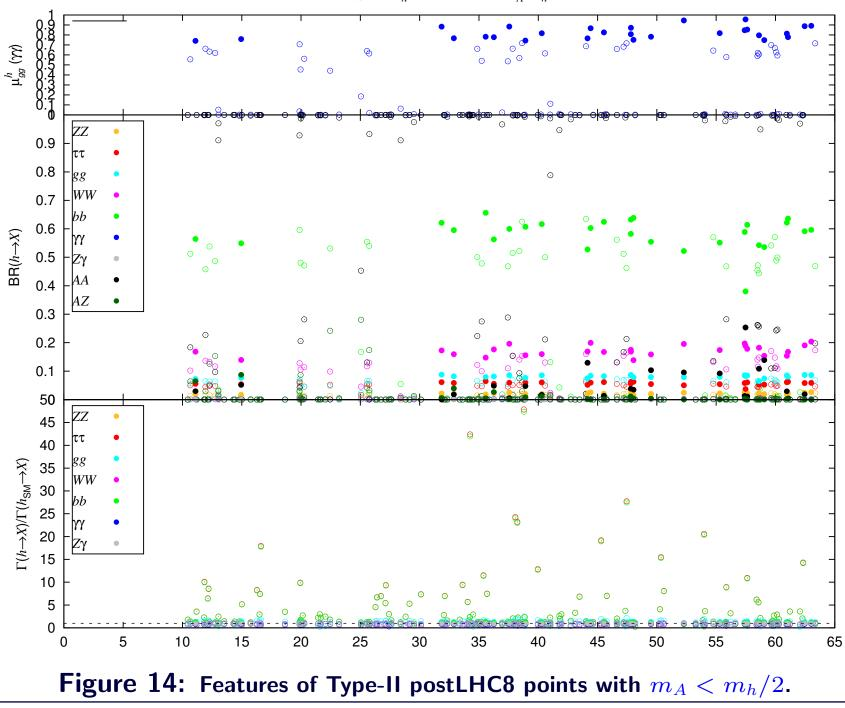
smaller than in Type II.

Points with acceptably small  $BR(h \rightarrow AA)$  exist, but it takes a highly tuned scan to find them since generically the coupling  $\lambda_{hAA}$  is quite large.

One must also have small  $BR(h \to ZA)$ . However, since  $g_{hZA} \propto \cos(\beta - \alpha)$ , and  $\cos(\beta - \alpha)$  is smallish, ZA is more easily suppressed given that the h is fairly SM-like.

Features of the surviving points are shown in Figs. 13 and 14. Note the suppression of  $\mu_{gg}(\gamma\gamma)$  and that  $h \to ZA$  can still be an important channel. Obviously, both should be looked for!





2HDMfit (typeII)  $m_h$ =125.5±2 GeV,  $m_A \leq m_h/2$ , FDOK

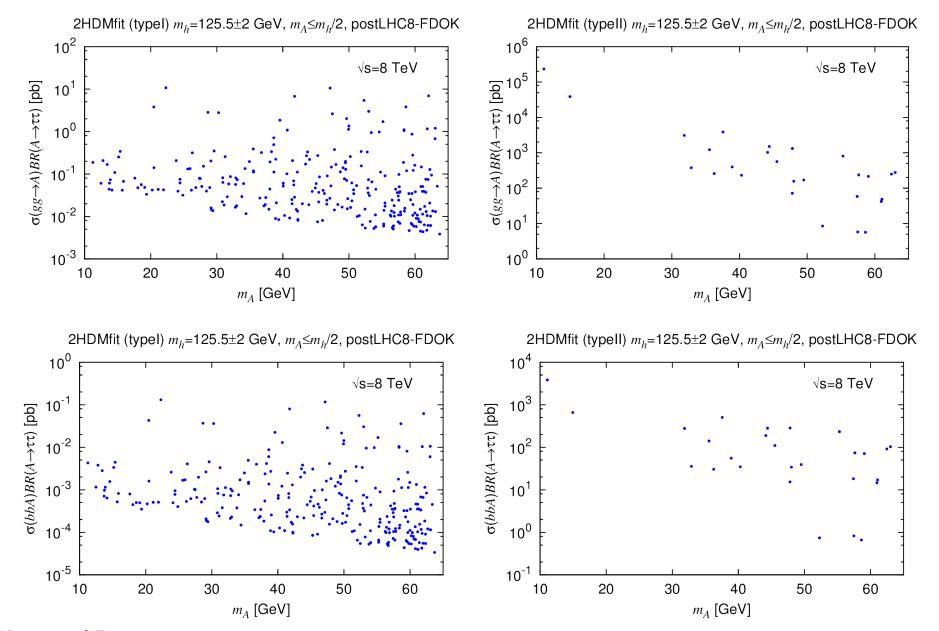


Figure 15: We plot the cross sections for  $gg \to A$  and bbA with  $A \to \tau \tau$  for  $m_A < m_h/2$ in models of Type-I and Type-II at  $\sqrt{s} = 8$  TeV. All points pass all constraints at the postLHC8 level, including  $m_h = 125$  GeV higgs fitting.

Fig. 15 shows that  $gg \rightarrow A$  and bbA with  $A \rightarrow \tau \tau$  cross sections are very large! Spread in points comes from  $\tan \beta$  variation.

#### Notes:

a) Even above the  $b\overline{b}$  threshold  $BR(A \rightarrow \tau \tau) \sim 0.07$  at  $m_A \sim 11$  GeV, declining to 0.045 at high  $m_A \gtrsim 15$  GeV.

b) The constraints built into the Monte Carlo employed (2HDMC) are a bit naive for  $m_A < 2m_b$  and so there are actually points with lower  $m_A$  that have comparable  $\sigma BR$  values to those shown.

Just to get a point of reference let us take  $\sigma BR(A \rightarrow \tau \tau) \sim 10$  pb. With  $20 \text{ fb}^{-1}$  of data, there are  $2 \times 10^5$  events before cuts and efficiencies. If the net efficiency is of order  $10^{-4}$  (which is meant to include a final mode branching ratio such as  $BR(\tau \tau \rightarrow \tau_{\mu}\tau_{h}) \sim 0.22$  as well as acceptance and other efficiencies, such as *b*-tagging), this still leaves about 20 events.

In Type I,  $\sigma(gg \to A)BR$  ( $\sigma(bbA)BR$  is much smaller) can be as large as 10 pb, but mostly lower, so hard to see anything using current data.

In Type II, both  $\sigma(gg \to A)BR$  and  $\sigma(bbA)BR$  are potentially observable. One gets the following table.

	$m_A({ m ~GeV})$	10	20	30	40	50	60
ſ	$gg \to A$	$4 \times 10^5$	$4  imes 10^4$	2000 - 8000	200 - 2000	20 - 2000	10 - 1000
	bbA	10000	1000 - 2000	80 - 1000	20 - 800	2 - 600	.2 - 200

Table2:Verycrudeeventnumbertableassumingacceptance $\times$  efficiency $\operatorname{BR}(\tau\tau \rightarrow mode)$ oforder $10^{-4}$ :morescanningneeded to be sure of full ranges.Efficiency will depend on whether or not there is b-taggingand acceptance will probably increase at larger  $m_A$ .

⇒ much of the parameter space can probably be eliminated using current data and sophisticated analyses.

Of course, there is also the  $\mu\mu$  final state. There are a number of relevant CMS analyses (probably also ATLAS). Recall the CMS analysis of arXiv:1206.6326, which obtained limits of  $\sigma(gg \to A)BR(A \to \mu\mu) \leq 2-3$  pb for  $m_A \in [11-14]$  GeV using 1.3 fb<sup>-1</sup> of data. This can be compared to the predictions shown in Fig. 16.

From this, it seems that Type-II is ruled out for  $m_A < 14$  GeV, but not Type-I.

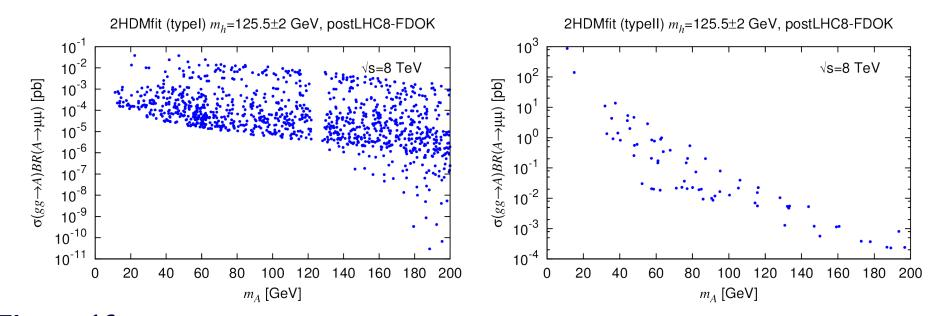


Figure 16: We plot  $\sigma(gg \to A)BR(A \to \mu\mu)$  for  $m_A < 200 \text{ GeV}$  in models of Type-I and Type-II. All points pass all constraints at the postLHC8 level, including  $m_h = 125 \text{ GeV}$  higgs fitting.

An aside: there are limits from CMS PAS HIG-13-007 of order 0.02-0.03 pb for  $m_A \in [100, 150]$  GeV assuming that the A and H behave similarly in the  $\mu\mu$  channels as regards efficiencies and acceptance. These are not relevant for  $m_A < m_h/2$ , but, while the limits are not quite strong enough to impact either Type-I or Type-II, observation could be right around the corner if further analysis improvements are possible.

What happens as we move to  $SM\pm 15\%, \pm 10\%, \pm 5\%$  for the h125? In both Type I and Type II, the  $\gamma\gamma$  final state has a suppressed rate, as illustrated by plotting  $C_{\gamma}^{h}$  vs.  $m_{A}$ , see Fig. 17. For  $m_{A} < 65$  GeV,  $\kappa_{\gamma} \equiv C_{\gamma}^{h} \sim 0.95$ , implying a 10% decrease in  $\Gamma(h \to \gamma\gamma)$ .

As also illustrated in Fig. 17, this comes about because of non-decoupling of the charged Higgs loop contribution to the  $h\gamma\gamma$  coupling.

Recall: if  $v^2 g_{hH^+H^-}/m_{H^{\pm}}^2 \sim -2$  then the  $H^{\pm}$  loop is in a maximally nondecoupling regime where it cancels against the sum of the W, t and b loops and reduces  $C_{\gamma}^h$  by 5%.

This is related to the fact that most (Type I) or all (Type II) of the  $m_A < m_h/2$  points have  $\sin \alpha > 0$ . (For Type II, but not Type I, this also implies  $C_D^h < 0$ .)

In the case of Type II,  $\kappa_g \equiv C_g^h$  gets enhanced by 1.13 because of the change in the sign of the top-bottom interference  $\Rightarrow$  easily eliminated if the Higgs rates are observed to be increasingly SM-like, as outlined earlier.

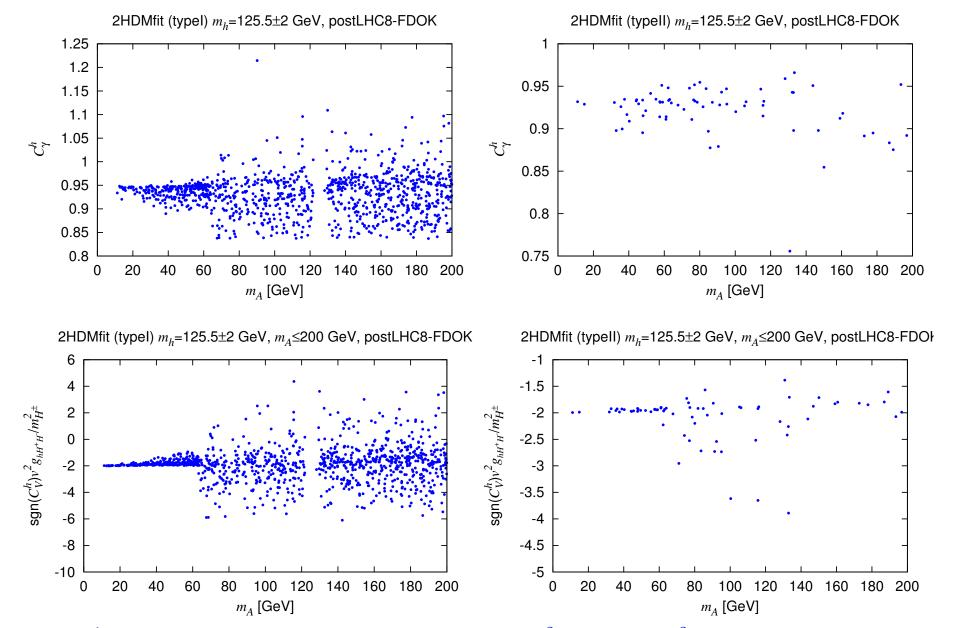


Figure 17: We plot  $C_{\gamma}$  vs.  $m_A$  (top) and  $v^2 g_{hH^+H^-}/m_{H^{\pm}}^2$  (bottom) vs.  $m_A$  for  $m_A < 200 \text{ GeV}$  in models of Type-I and Type-II. All points pass all constraints at the postLHC8 level, including  $m_h = 125 \text{ GeV}$  higgs fitting.

- One finds that in this case, there is always a non-decoupling charged Higgs contribution to the  $H\gamma\gamma$  coupling in the case of the Type II model and for the vast bulk of points in the case of the Type I model.
- As a result, for Type II the H125 case can be excluded (or confirmed) in the same fashion as described earlier using Run2 data from the LHC with sufficient L and determining  $\kappa_g$  and  $\kappa_\gamma$  with sufficient accuracy.

For Type I, most parameter choices consistent with the 125.5 GeV state being very SM-like will be excluded.

- It seems likely that the Higgs responsible for EWSB has emerged.
- At the moment, there is no sign of other Higgs-like signals except  $\sim 1\sigma$  hints at  $\sim 135~{\rm GeV}$  and the old LEP excess at  $98~{\rm GeV}$ .
- One may wish to focus on scenarios in which the observed Higgs is very SM-like.
- In models such as the 2HDM, heavier Higgs bosons may well be observable.
- The possibility of a light A in association with a nearly, but not quite  $(\kappa_{\gamma} \equiv C_{\gamma}^{h} \sim 0.95 \text{ and, for Type-II, } \kappa_{g} \equiv C_{g}^{h} \sim 1.13)$  SM-like scalar Higgs remains open and has very interesting implications.

Strong signals could be present in the 8 TeV data in the case of Type-II 2HDM models.

While the waiting for a 1st Higgs signal is over, watching for more Higgs or some sign of BSM is not.

